

### SAKET GYANPEETH'S PRAMOD RAM UJAGAR TIWARI SAKET INSTITUTE OF MANANGEMENT

(Un-Aided, Hindi Linguistic Minority Institution

(Approved by AICTE New Delhi, D.T.E (MB 3158), Govt. of Maharashtra & Affiliated to University of Mumbai )

NAAC 2023/ Metrics Level Deviations/Cr4-1

Date:- 03/07/2023

Criteria 4.1.2:	Percentage of expenditure for infrastructure development and
	augmentation excluding salary during the last five years
Findings of DVV	Kindly Provide :-
	1. Detailed breakup of heads with amount covered under
	infrastructure augmentation and include only expenditure on new
	Buildings, Lab equipment, Furniture and Fixtures, New vehicles
	etc 2. Recurring expenditure on laboratory, maintenance of
	infrastructure and acquisition of books and journals are not to be
	included 3. Provide Income & Expenditure statement of the HEI
	highlighting the relevant heads. Important to note: (Total sum of
	metrics of 4.1.2 and 4.4.1 should not exceed EP 3.1. Pl verify
	accordingly
Response/	1) Abstract of budget containing expenditure excluding salary for
Clarification	infrastructure augmentation during last five years is attached.
	(Appendix-I)
	2) Audit Report by chartered accountant highlighting expenditure
	on infrastructure augmentation is attached for last 5 Years.
	(Appendix-II)

IQAC Cordinator Pramod Ram Ujagar Tiwari Saket Institute of Management Saket Vidya Nagari Marg, Chinchpada Road, Kalyan (E) 421 306



Director (In-Charge) Pramod Ram Ujagar Tiwari Saket Institute of Management Saket Vidya Nagari Marg, Chinchpada Road, Kalyan (E) 421 306

# Appendix-I



#### SAKET GYANPEETH'S PRAMOD RAM UJAGAR TIWARI SAKET INSTITUTE OF MANANGEMENT

(Un-Aided, Hindi Linguistic Minority Institution)

(Approved by AICTE New Delhi, D.T.E (MB 3158), Govt. of Maharashtra & Affiliated to University of Mumbai )

#### Abstract of Budget Containing Income & Expenditure, Salary Component during Last Five Year (In Lacs)

Year	Expenditure for infrastructure augmentation (INR in Lakh)	Expenditure on maintenace of academic and physical facilities (excluding salary for human resources) (INR in Lakh)	Total expenditure excluding Salary (INR in Lakh)
2017-18	32.63	11.86	55.91
2018-19	42.36	22.82	59.59
2019-20	38.13	15.86	76.78
2020-21	30.78	21.4	58.94
2021-22	39.47	22.82	78.54

In Balance Sheet, we have highlighted the expenditure and mentioned "I" for Infrastructure Augmentation, "R" for Repairs & Maintenance Expenditure.

IQAC Cordinator Pramod Ram Ujagar Tiwari Saket Institute of Management Saket Vidya Nagari Marg, Chinchpada Road, Kalyan (E) 421 306



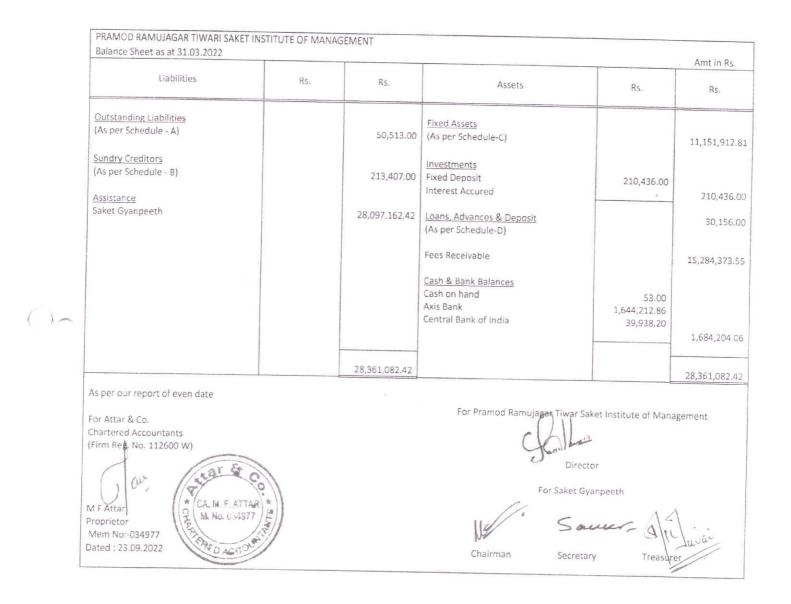
Director (In-Charge) Pramod Ram Ujagar Tiwari Saket Institute of Management Saket Vidya Nagari Marg, Chinchpada Road, Kalyan (E) 421 306

Saket Vidyanagari Marg, Kalyan East, Dist. Thane (MAH), INDIA - 421 306.
www.prutsim.edu.in | A info@prutsim.edu.in
8976531155 / 66

# **Appendix-II**

### **ACADEMIC YEAR** 2021-2022

()



Income and Expenditure account for the year end	100.2022		Amt in R
Expenses	Rs.	Income	Rs.
To Salaries & Honorarium	15,842,173.00	By Tuition Fees	13,089,072.0
To Rent	2.2.2.2.2.2.2.2.2.2.2.2.2.2.2.2.2.2.2.		
To Electricity Charges	2,372,390.00 407,230.00		47,051.0
To Repairs & Maintenance			10,003.
To Printing & Stationery	1,417,688.64		1,000.
To Affiliation Fees	455,811.00		1,439,928.
	355,327.50	The second s	48,620.
To Staff Welfare	65,762.00		500.0
To Professional Expenses	26,879.00	By 25% Exam Share Refund 19-20	44,256.0
To Internet & Website Expenses	163,745.80		
To Miscellaneous Expenses	14,111.40		
To Travelling Expenses	419,816.29		
To Audit Fees	42,515.00		
Fo Admission Expenses	112,934.00		
Fo Examination Fees	159,249.00		
To Admission Regulating Authority Fees	69,000.00		
To University Examination Fees Paid	113,573.85 18,557.00		
Fo Office Expenses	146,480.00		
To University Eligibility Fees Paid	1,531,074.00		
To Depreciation	58,820.00		
To Water Expenses	48,750.00		
To Computer Expenses	337,782.00		
To Membership Fees	2,950.00		
To Telephone Charges (	125,395.92		
To Training & Placement Expenses	397,500.00		
Fo Bank Charges	4,787.86		
fo Advertisement exp -Admission	25,061.00		
Fo Advertisement Exp - Staff Recruitment	55,872.00		
o Books And Journal Expenses	89,875.00		
o Conference Expenses	76,500.00		
To Consumables Exps	288,000.00		
o Fee Regulating Authority <	15,230.10		
o Garden Expenses	396,000.00		
To I.D Card Expenses	6,703.00		
Fo Seminar & Workshop	420,652.00		
		To Excess of Expenditure over Income	11,403,766.

As per our report of even date

(

For Attar & Co. Chartered Accountants (Firm Res. No. 112600 W) 8 WF, CA. M. F. ATTAR MFAtta -11 34977 M.NO.

CARE O AL

Proprietor Mem No:-034977 Dated : 23.09.2022



For Pramod Ramujagar Tiwar Saket Institute of Management

ale: Director

For Saket Gyanpeeth

Same Chairman Secretary Treasurer

-	PRAMOD RAMUJAGAR TIWARI SAKET INSTITUTE OF MANAGEMENT Schedule forming part of Balance Sheet for the year ending 31.03.202	2
	Schedule : A : Outstanding Liabilities	Amt in Rs.
	Honorarium Payable Provision For Staff Akhil Kapoor Pratiksha Singh	22,845.00 9,218.00 12,150.00 6,300.00
		50,513.00
	Schedule : B : Sundry Creditors	
	Honararium AC Bhanuprakash Bhaskar Shree Krishnai Paper Mart Shiv Entreprises Ideal Pest Control Mahalaxmi Printing Press Olive Advanced Security & Integrated Solutions Pvt Ltd Shivshakti Traders Rohan Patil R J Traders Farhan Khalil Qureshi Mahila Stores Manish Ceramic Govindlal Kumavat	63,469.00 7,375.00 1,724.00 400.00 2,360.00 3,250.00 46,960.00 5,440.00 51,710.00 (75,000.00) 21,334.00 69,564.00 10,821.00
	Schedule : D : Loops, Advances & Denesit	213,407.00
	Schedule : D : Loans, Advances & Deposit	
	Water Connection Deposit Advances	26,000.00 4,156.00
	A	30,156.00



Schedule : C : Fixed Assets								Amt in F
Particulars	%	As on 1-Apr-21	Additions Before Sept	Additions After Sept	Deductions	Total	Depreciation	As on 31-Mar-22
Water Cooler	10	15,883.00				15,883.00	1,588.00	14,295.0
Furniture & Fixture	10	6,319,233.00	-	-		6,319,233.00	631,923.00	5,687,310.0
Boards	10	39,259.00	-			39,259.00	3,926.00	35,333.0
Grill	10	13,112.00	÷	8		13,112.00	1,311.00	11,801.0
Cupboard	10	38,911.00			-	38,911.00	3,891.00	35,020.0
Borewell	10	65,738.00		-		65,738.00	6,574 00	59,164.0
Auditorium	10	1,672,201 00		. I	÷.	1,672,201.00	167,220.00	1,504,981.0
Fire fighters system	10	642,456.00		~		642,456.00	64,246.00	578,210.0
Xerox Machine	15	32,626.00				32,626.00	4,894.00	27,732.0
Digital Camera	15	22,210.00	-		-	22,210.00	3,332.00	18,878.0
CCTV Camera	15	153,370.00	-			153,370.00	23,006.00	130,364.00
Water Purifier	15	17,526.00	-	23,716.00		41,242.00	4,408.00	36,834.00
Biometric System	15	2,728.00	-	÷		2,728.00	409.00	2,319.00
Time Punching Machine	15	4,781.00		-	21	4,781.00	717.00	4,064.00
Symnasium Equipments	15	66,000.00		-	-	66,000.00	9,900.00	56,100.00
nvertors & Batteries	15	233,208.00		-	÷	233,208.00	34,981.00	198,227.00
Air Conditioners	15	1,842,962.00		-		1,842,952.00	276,444.00	1,556,518.00
lectrical Installations	15	878,808.00				878,808.00	131.821.00	746,987.00
Nobile Phones	15	14,936.00			-	14,936.00	2,240.00	12,696.00
CD	15	4,768.00	-	~	-	4,768.00	715.00	4,053.00
rojector	15	104,037.00		-	-	104,037.00	15,606.00	88,431.00
P- Tabs	15	14,621.00		a. 1	-	14,621.00	2,193.00	12,428.00
omputers	40	142,721.00	-	221,146.81	-	363,867.81	101,317.00	262,550.81
brary Books	40	96,029.00				96,029.00	38,412.00	57,617.00
Grand Total		12,438,124.00		244,862.81		12,682,986.81	1,531,074.00	

 $\bigcirc \land$ 

 $(\hat{a}_{i}) = (\hat{a}_{i}) = (\hat{$ 



### **ACADEMIC YEAR** 2020-2021

 $\bigcirc$ 

### PRAMOD RAMUJAGAR TIWARI SAKET INSTITUTE OF MANAGEMENT Annual Accounts

(P)

C

2020-2021

0'l

Liabilities	Rs.	Rs.	Assets	Rs.	Rs.
Outstanding Liabilities (As per Schedule - A)		1,316,221.00	Fixed Assets (As per Schedule-C)		12,438,
Sundry Creditors		240,376.00	Investments	189,254.00	
(As per Schedule - B) Assistance		240,376.00	Interest Accured	11,179.00	200,4
Saket Gyanpeeth		24,923,235.17	Loans, Advances & Deposit (As per Schedule-D)		101,1
			Fees Receivable		12,203,4
			<u>Cash &amp; Bank Balances</u> Cash on hand Axis Bank	7,484.00 1,424,303.22	
			Central Bank of India	104,871.20	1,536,6
		26,479,832.17			26,479,8

For Attar & Co. Chartered Accountants (Firm Reg. No. 112600 W)

6



Director

For Saket Gyanpeeth au wo C


Secretary

Chairman

Treasurer

Expenses	Rs.	Income	Rs.
To Salaries & Honorarium	5,058,754.00	By Tuition Fees	12,278,257.0
To Rent	2,372,390.00	By Bank Interest	30,132.0
To Electricity Charges	386,100.00	By Interest on FD	11,179.0
To Repairs & Maintenance	2,093,794.00	By Transcript Fees	1,000.0
To AMC Charges	30,179.00	By Development Fees	1,311,743.0
To Printing & Stationery	13,553.00	By Fees Income against w/off	96,921.0
To Affiliation Fees	327,317.30		
To Function Expenses	43,691.63		
To Security Expenses	147,152.00		
To Staff Welfare	22,577.00		
To Professional Expenses	300,701.00		
To Internet & Website Expenses	114,786.77		
To Miscellaneous Expenses	14,581.50		
To Cleaning Expenses	17,598.00		
Fo Travelling Expenses	19,661.39		
To Audit Fees	39,549.00		
To Admission Procession Fees	2,393.00		
To Examination expenses	122,534.14		
To University Examination Fees Paid	137,952.66		
Γο University Eligibility Fees Paid	67,710.00		
To Depreciation	1,709,178.00		
To Water Expenses	69,174.00		
Fo Alumini Expenses	3,620.00		
o Marketing Expenses	9,410.00		
To Computer Expenses	116,200.00		
o Membership Fees	16,180.82		
o Telephone Charges	21,530.71		
To Training & Placement Expenses	3,180.00		
o Bank Charges	2,813.43		
o Excess of Income over Expenditure	444,969.65		
	13,729,232.00		13,729,232.0

(



Schoolule - A - Outstand in the Litter	
Schedule : A : Outstanding Liabilities	Amt in
Telephone Charges Payable	1,357.
Electricity charges Payable	66,650.
Honorarium Payable	22,845.
Provision For Staff	1,100,909.
Pooja Expenses Payable	250.
Student Refund A/c	56,500.
Enrollment and Eligibility Fees Payable	67,710.
	1,316,221.0
Schedule : B : Sundry Creditors	
Honararium AC	27.550
Anant Fire Fighting System	37,550.0
Bhanuprakash Bhaskar	3,000.0
Shree Krishnai Paper Mart	7,375.0
deal Pest Control	8,000.0
Surya Ceramics	31,216.0
Olive Advanced Security & Integrated Solutions Pvt Ltd	67,148.0
Patel Decor	84,305.0
Shiv Enterprises	400.0
	240,376.0
chedule : D : Loans, Advances & Deposit	
/ater Connection Deposit	
repaid Affliation Fees	26,000.0
dvances	75,000.00

 $\left( - \right)$ 

(



#### PRAMOD RAMUJAGAR TIWARI SAKET INSTITUTE OF MANAGEMENT Schedule forming part of Balance Sheet for the year ending 31.03.2021

Schedule : C : Fixed Assets

		1	1					1
Particulars	%	As on 1-Apr-20	Additions Before Sept	Additions After Sept	Deductions	Total	Depreciation	As on 31-Mar-21
Water Cooler	10	17,648.00		-	-	17,648.00	1,765.00	15,883.0
Furniture & Fixture	10	6,590,096.00	106,748.00	320,044.00	13,298.00	7,003,590.00	684,357.00	6,319,233.0
Boards	10	43,621.00			-	43,621.00	4,362.00	39,259.0
Grill	10	14,569.00	-	-	-	14,569.00	1,457.00	13,112.00
Cupboard	10	43,234.00	-		-	43,234.00	4,323.00	38,911.00
Borewell	10	73,042.00	-	-	-	73,042.00	7,304.00	65,738.00
Auditorium	10	1,858,001.00	<u>-</u>	-	5	1,858,001.00	185,800.00	1,672,201.00
Fire fighters system	10	534,644.00		169,764.00	-	704,408.00	61,952.00	642,456.00
Xerox Machine	15	38,383.00	-			38,383.00	5,757.00	32,626.00
Digital Camera	15	26,129.00	-	-	-	26,129.00	3,919.00	22,210.00
CCTV Camera	15	180,435.00	-	-	-	180,435.00	27,065.00	153,370.00
Water Purifier	15	20,619.00	-	-	5	20,619.00	3,093.00	17,526.00
Biometric System	15	3,210.00	-	-	-	3,210.00	482.00	2,728.00
Time Punching Machine	15	5,625.00	-	-		5,625.00	844.00	4,781.00
Gymnasium Equipments	15	77,647.00	-	- 1	-	77,647.00	11,647.00	66,000.00
Invertors & Batteries	15	274,362.00	-	-		274,362.00	41,154.00	233,208.00
Air Conditioners	15	2,168,191.00	-	÷		2,168,191.00	325,229.00	1,842,962.00
Electrical Installations	15	1,033,892.00	-		-	1,033,892.00	155,084.00	878,808.00
Mobile Phones	15	17,572.00	÷	-	-	17,572.00	2,636.00	14,936.00
LCD	15	5,610.00	-	-	-	5,610.00	842.00	4,768.00
Projector	15	122,396.00	-	-		122,396.00	18,359.00	104,037.00
HP- Tabs	15	17,201.00	-	-	-	17,201.00	2,580.00	14,621.00
Computers	40	237,868.00	-	-	-	237,868.00	95,147.00	142,721.00
ibrary Books	40	160,049.00	-	-	-	160,049.00	64,020.00	96,029.00
Grand Total		13,564,044.00	106,748.00	489,808.00	13,298.00	14,147,302.00	1,709,178.00	12,438,124.00

Amt in Rs.



## **ACADEMIC YEAR** 2019-2020


 $\bigcirc$ 

 $\bigcirc$ 

Pramod Ramujagar Tiwari Saket Institute Of Management Annual Accounts 2019-2020

-

Balance Sheet as at 31.03,2020				r	Amt in Rs.
Liabilities	Rs.	Rs.	Assets	Rs.	Rs.
<u>Outstanding Liabilities</u> (As per Schedule - A)		567,526.00	<u>Fixed Assets</u> (As per Schedule-C)		13,564,044.00
<u>Sundry Creditors</u> (As per Schedule - B)		712,365.00	Investments Fixed Deposit Interest Accured uptodate	177,361.00 11,893.00	189,254.00
<u>Assistance</u> Saket Gyanpeeth		21,881,676.02	Loans, Advances & Deposit (As per Schedule-D)		81,000.00
			Fees Receivable		6,606,298.5
			<u>Cash &amp; Bank Balances</u> Cash on hand Axis Bank	187.00 2,706,630.32 14,153.20	
			Central Bank of India	14,155.20	2,720,970.52
		23,161,567.02		,	23,161,567.02



ncome and Expenditure account for the year ende	d on 31.03.2020	T	Amt in R
Expenses	Rs.	Income	Rs.
o Salaries & Honorarium	8,251,215.00	By Tuition Fees	14,017,921.0
o Electricity Charges	679,460.00	and a second	814,079.0
o Repairs & Maintenance	1,017,874.00		11,893.0
o bank charges	1,341.90	and the second se	32,120.0
o Advertisements Exps - Admission	35,054.00		2,340.0
o Advertisement Exps - Staff Recruitment	79,484.00	By Bank Interest	25,157.0
o Printing & Stationery	326,560.00		177 (175 <b>-</b> 17 (1754))
o travelling & Conveyance Expenses	185,478.41		
o Student Function Expenses	111,750.00		
o security expenses	413,435.00		
o Staff-Welfare	73,159.00		
o Internet & Website Expenses	81,454.97		
o Festival Expenses	51,359.00		
o Workshop Management Training Expenses	217,000.00		
o Training & Placement Expenses	349,300.00		
o Conference Seminar Exp. students	65,500.00		
o Conference Seminar Exp Faculty	28,000.00		
o Rent	2,372,390.00		
Fee Regulating Authority	10,153.40		
Consumables	251,710.00		
Computer Accessories Expenses	109,175.00		
Examination Expenses	75,963.00		
o Photocopy & rechecking Expenses	36,500.00		
o Newspaper /Journals / Periodicals o Audit Fees	14,438.00		
Duniversity Affiliation fees	36,787.00		
Admission Procession Fees	135,876.23 41,922.00		
Aicte Processing Fee	75,000.00		
o Gathering and Function Exp	400,840.00		
o Garden Development Exp	106,000.00		
Alumini Exp	73,622.00		
Postage & stamp Exp	1,549.00		
Marketing Exp	74,120.00		
Student Welfare Expenses	105,920.00		
water Charges	32,650.00		
Admission Regulating Authority Expenses	44,000.00		
Cleaning Expenses	168,532.00		
Office Expenses	112,254.00		
Professional & Legal Expenses	41,450.00		
Telephone Exp	54,862.00		
university Student Enrollment Expenses	150,200.00		
university Examination fees paid	88,336.00		
university contribution in fees Exp	8,160.00 1,853,077.00	By Excess of Expenditure over	3,540,401.91
Depreciation	1,853,077.00	Income	5,540,401.51
	18,443,911.91		18,443,911.91
per our report of even date	18,443,911.91		10,443,511.5
per our report or even asta		For Pramod Ramujagar Tiwar Saket In	stitute of Management
r Attar & Co.	-	() Iluz	
artered Accountants		Com	
rm Ref. No. 112600 W)		()e	
1.2× C C		Director	
			.1
() all ((*(CA.M.F.ATTAR)))		For Saket Gyanped	201
112\ M. NO. V* / 2/		11	A
F Attar		//_	1 / 100
oprietor		Nell C	0/11/100/
lem No:-034977		Mer Daver-	0\ 11.
DIN: 20034977AAAABW3151			

Schedule : A : Outstanding Liabilities	Amt in Rs
Telephone Charges Payable	1,412.00
Electricity charges Payable	57,980.0
Honorarium Payable	22,845.0
Provision For Staff	485,289.0
	567,526.0
Schedule : B : Sundry Creditors	
Honararium AC	49,250.00
A1 Arts	713.00
Advanced FMS & Security Services	49,306.00
Baba Plasto	1,250.00
Bhanuprakash Bhaskar	7,375.00
Shree Krishnai Paper Mart	1,382.00
Ideal Pest Control	16,000.00
Mahavir Fire Consultancy & Agency	(15,794.00
Manoj Ovalekar	5,800.00
Olive Advanced Security & Integrated Solutions Pvt Ltd	78,590.00
Patel Decor	517,568.00
Shiv Enterprises	400.00
Vimal Kumar Jha	525.00
	712,365.0
Schedule : D : Loans, Advances & Deposit	
Water Connection Deposit	6,000.00
Prepaid Affliation Fees	75,000.0
	, ,,,,,,,,,,,,,,,,,,,,,,,,,,,,,,,,,,,,,
	81,000.00

CA. M. F. ATTAR CA. M. CA. M

Scanned with CamScanner

Schedule : C : Fixed Assets								
Particulars	%	As on 1-Apr-19	Additions Before Sept	Additions After Sept	Deductions	Total	Depreciation	As on 31-Mar-20
Water Cooler	10	19,609.00	-	-	~	19,609.00	1,961.00	17,648.00
Furniture & Fixture	10	4,057,185.00	1,255,374.00	1,903,993.00	-	7,216,552.00	626,456.00	6,590,096.00
Boards	10	48,468.00				48,468.00	4,847.00	43,621.00
Grill	10	16,188.00	-		-	16,188.00	1,619.00	14,569.00
Cupboard	10	48,038.00		÷		48,038.00	4,804.00	43,234.00
Borewell	10	81,158.00		-		81,158.00	8,116.00	73,042.00
Auditorium	10	2,064,446.00		÷	-	2,064,446.00	206,445.00	1,858,001.00
Fire fighters system	10	96,552.00	434,206.00	59,960.00		590,718.00	56,074.00	534,644.00
Xerox Machine	15	45,156.00	-	2		45,155.00	6,773.00	38,383.00
Digital Camera	15	*	30740	-	-	30,740.00	4,611.00	26,129.00
CCTV Camera	15	212,277.00		-	-	212,277.00	31,842.00	180,435.00
Water Purifier	15	24,258.00				24,258.00	3,639.00	20,619.00
Biometric System	15	3,777.00		-	-	3,777.00	567.00	3,210.00
Time Punching Machine	15	6,618.00	-	-	-	6,618.00	993.00	5,625.0
Gymnasium Equipments	15	91,350.00			-	91,350.00	13,703.00	77,647.0
Invertors & Batteries	15	322,779.00	•	3		322,779.00	48,417.00	274,362.0
Air Conditioners	15	770,037.00	1,780,776.00			2,550,813.00	382,622.00	2,168,191.0
Electrical Installations	15	734,163.00	171,500.00	285,490.00	~	1,191,153.00	157,261.00	1,033,892.0
Mobile Phones	15		-	18,997.00	-	18,997.00	1,425.00	17,572.0
LCD	15	6,600.00	-			6,600.00	990.00	5,610.0
Projector	15	143,995.00				143,995.00	21,599.00	122,395.0
HP- Tabs	15	20,237.00				20,237.00	3,036.00	17,201.0
Computers	40	396,446.00	-		-	396,446.00	158,578.00	237,868.0
ibrary Books	40	174,373.00	92,375.00			266,748.00	106,699.00	160,049.0
Grand Total		9,383,710.00	3,764,971.00	2,268,440.00	_	15,417,121.00	1,853,077.00	13,564,044.0



## **ACADEMIC YEAR** 2018-2019

Balance Sheet as at 31.03.2019 Liabilities	Rs.	Rs.	Assets	Hs.	R5.
Outstanding Liebilities . (As per Schedule - A)		909,485.00	Fixed Assets (As per Schedule-C)		20,267,824.0
Sundry Creditors (As per Schedule - B)		234,030.00	i <u>nvestments</u> Fixed Deposit Interest Accured uptodate	100,000.00 77,361.00	177,361.0
Assistance Saket Gyanpeeth	6	23,890,701.18	Loans, Advances & Deposit (As per Schedule-D)		81,000.0
			Fees Receivable		4,451,201.5
			<u>Cash &amp; Bank Balances</u> Cash on hand Axis Bank Gentral Bank of India	3,593.00 44,083.48 9,153.20	56,829.6
		25,034,216.18			25,034,216.1
As per our report of even date For Attor & Co. Chartered Accountants (Firm Reg. No. 112650 W)	CO-MESIA	A		Saket Institute of Man Prector t Gyanpeeth	agement

M.P.Atter Proprietar Mem No: 034977 Dated : 18th September,2019

The second

-

Shire of

-

1

1

-

10

10

100

100

10

Chairman

antrace Treasurage Secretary

RAMOD RAMUJAGAR TIWARI SAKET INSTITUTE OF	MANAGEMENT		Amt in Rs.
come and Expenditure account for the year ended	1 1.03.2023		As.
Expenses	Rs.	Income	
			10,834,000.00
o Salaries & Guest Honorariums	13,188,495.00	By Tuition Fees	26.705.00
o Industrial Visit Expenses	311,510.00		11.295.00
o Electricity Charges	693,770.00	By Interest on FD	14,400.00
o Electricity Charges o Repairs & Maintanance	863,010.00	By Examination Fees(UOM)	1,920.0
	4,618.00	By ATKT Exam Fees	412454555
o Bank Charges o Advertisements Exps - Admission	48,200.00		
o Advertisement Exps - Staff Recruitment	19,241.00		
o Printing & Stationery	332,254.00		
o Travelling & Conveyance Expenses	443,863.00		
o Workshop Management Training Expenses	167,360.00		
o Student Function Expenses	150,520.00		
a Security Expenses	432,000.00		
o Staff Welfare	49,296.00		
o Internet & Website Expenses	117,806.50	*	
o Festival Expenses	72,860.00		
o Miscellaneous Expenses	102,878.00		
o Conference Seminar Exp - Students	49,800.00		1
a Conference Seminar Exp - Faculty	45,200.00		
o Consumables	217,283.00		
o Computer Accessories Expenses	96,920.00		
o Examination Expenses	66,150.00		
o Photocopy & Rechecking Expenses	50,400.00		
o Newspaper /Journals / Periodicals	15,651.00		
To Audit Fees	34,220.00		
o University Affiliation fees	209,000.00		
o Admission Procession Fees	74,750.00		
To AICTE Processing Fea	75,825.00		
To Gathering Exp	385,000.00		
fo Garden Devalopment Exp	90,000.00		
fo Alumini Exp	92,700.00	2	
To Inspection Exp	14,952.00		
To Postage & Stamp Exp	1,200.00		
To Training & Placement	309,965.00		
To Marketing Exp	108,300.00		
To Student Welfare Expenses	92,040.00		
To Water Charges	36,000.00		
To Admission Regulating Authority Expenses	49,804.00		
Co Cleaning Expenses	90,451.00		
To Telephone Exp	53,385.00		
ratiowersity Eligibility Fees Paid	6,100.00		
to University Student Enrollment Expenses	90,200.00	Record	
To University Examination Fees Paid	170,619.00 33,120.00	By Excess of Expanditure over income	11,595,782,5
To University contribution in Fees Exp	357,750.00	by mouth to milanter a sea	
To Uniform Expenses	2,569,636.00		
To Depreciation	6,303.030.00	Television of the second se	22,484,102.5
-	22,484,102.50		66,404,206.0

For Attar & Co. Charterel Accountants (Firm Res. No. 112600 W) CAMFATTAR M. NO. 054977 1003 빤 M PAttar Sauce ED AC Proprieton NØ 1 Mem No:-034977 Dated : 21st September, 2019 Secretary Chairman

here Director For Saket Gyanpeeth

Treasurer

Schedule forming part of Balance Sheet for the year ending 31 Schedule : A : Outstanding Liabilities	Amt in R
a the second beyond	449,510.0
Salary & Honorarium Payable	89,830.0
Electricity charges Payable	290,145.0
Honorarium Payable Scholarship Dept Payable	80,000.0
	909,485.0
AO Entreprises Shiv Entreprises S M Photography Ideal Pest Control	950.0 3,500.0 8,000.0
Shree Krishnai paper mart	15,651.0
	234,030.0
Schedule : D : Loans, Advances & Deposit	
	6,000.0
Water Connection Deposit Prepaid Affliation Fees	75,000.0
rtepais Annaber 1999	81,000.0



iinte

Schedule: C : Pared Askets								
Particulars.	se and a second	As on 1-Apr-18	Additions Before Sept	Additicers. After Sept	peductions	Total	Depreclation	As an 31-Mar-19
Mater Cooler	10	21,788.00			4	21,728,00	3,179.00	19,609,00
Furriture & fisture	02	2,941,893,00	192,700,60	1,301,106,00		4,435,695,00	378,514.00	4,057,185,00
Boards	91	41,398.00		11,800.00		53,198.00	4,730.00	48,468.00
Grif	10	17,587.00				17,987 00	1,799.00	16,158.00
Cupboard	70	53,376.00	×	¥.	3	53,376.00	5,338.00	46,038.00
งจหละอยู่	10	80,176.00		<u>.</u>	-	90,176,00	9,018.00	31,158,00
มุ่มสุประหาท	10	5	2.293,829.60	ć	j.	2,293,829.00	229,385,000	2,064,445.00
Striphturt .	10	K	12,093,460.60		2	12,093,460.00	1,208,345.00	10,884,114.00
Fire fighers system	ы		107,280.00	t		107,280.00	10,728.00	96,552-00
Second Restricted	\$	53,125.00		Ŧ	2	53,125,00	2,968.00	45, 136.00
CCTV Corners	35		168,843.00	74,333.03	2	243,178.00	30'301'00	212,277.00
Water Aufley	ß	28,539.00		÷	3	28,539.00	4,281.00	24,258.00
Bearderine System	¥ì	4,444.00	3		•	4,444.00	. 687.00	3,777.00
Time Purching Machine	51	7,786.00	,			7,780.03	1.168,00	6,618.00
Gymnanum Equipments	5	107,471.00		-	,	107,471.00	16,121.00	91,350.00
Inverturs & Batteries	<u></u>	379,240.00			and the second of the design	379,740,00	56,961.00	322,779.00
Air Consistioners	5	89,551.00	\$26.375.00		10,000,00	905,926.00	0 135,889.00	770,037,00
Electrical Installations	2	752,094.00		102,576.00		854,670.00	0 120,507.00	734,163.00
ICD	51	7,765.00	3			7,765.00	0 1,165.00	6,600,00
Projector	12	131,535,00	,	34,800.00	,	166,335,00	0 22,340.00	142,995.00
MP- Tabs	51	23,808.00			•	23,808.00	3,571.00	20,237.00
Computers	40	645,336.00	14,906.00			660,742.00	264,295.00	0 396,446.00
Library Books	40	96,852,00		190,453.00	, Q	227,158.00	30 52,765.00	0 174,373.00
Grant Total		5,434,997.00	001085/189/00	0 1,735,078.00	00,000,00	0 22,837,460.00	00 2,569,636,00	0 20,267,824.00



### **ACADEMIC YEAR** 2017-2018

#### PRAMOD RAMUJAGAR TIWARI SAKET INSTITUTE OF MANAGEMENT Annual Accounts 2017-2018

· ;


C

Balance Sheet as at 31.03.2018		1			Amt in Rs.
Liabilities	Rs.	Rs.	Assets	Rs.	Rs.
<u>Outstanding Labilities</u> (As per Schedule - A)		509,924.00	<u>Fixed Assets</u> (As per Schedule-C)		5,434,997.0
<u>Sundry Creditors</u> (As per Schedule - B) <u>Assistance</u>		437,821.00	Investments Fixed Deposit Interest Accured	143,226.00 22,840.00	166,066.0
Saket Gyanpeeth		9,675,131.93	Loans, Advances & Deposit (As per Schedule-D)		81,000.0
			Fees Receivable		4,718,760.0
			<u>Cash &amp; Bank Balances</u> Cash on hand Axis Bank Central Bank of India	307.00 206,886.73 14,860.20	222,053.9
		10,622,876.93		•	10,622,876.9
As per our report of even date For Attar & Co. Chartered Accountants (Firm Reg. No. 112600 W)			For Pramod Ramujagar Tiwar Saket I	nstitute of Manager	nent
M F Atter Proprietor Dated : 18th September, 2018 Kalyan	2.11		For Saket Gyanpu Chairman Secretary	Treasurer	NOU!

· , , ,

1

ncome and Expenditure account for the year ended	011 51.05.2016		Amt in R
Expenses	Rs.	Income	Rs.
To Salaries & Honorarium	6,245,117.00	By Tuition Fees	5,773,180.0
To Rent	2,281,144.00	By Bank Interest	20,774.0
To Industrial Visit Expenses	414,665.00	By Interest on FD	10,992.0
To Electricity Charges	773,250.00	By Document Verification Fees	32,500.0
To University Extension & Continuation Fees	225,000.00	,	
To Repairs & Maintenance	933,758.00		
To Gathering & Functions	285,809.00		
To Advertisements	46,015.00		
To University Exam Fees	145,750.00		
To Printing & Stationery	131,639.00		
To Telephone Charges	43,109.00		
To Faculty Approval Expenses	24,789.00		
To Conveyance Expenses	38,075.00		
To Soft Skill Training Expenses	179,600.00		
To Staff Welfare	92,003.00		
To Internet & Website Expenses	25,881.00		
To Seminar & Workshop	169,588.00		
To Miscellaneous Expenses	40,597.00		
To Shikshan Shukla Samiti	9,595.00		
To Concession in Fees	54,570.00		
To Computer Expenses	10,944.00		
To Examination Expenses	61,360.00		
To Audit Fees 📉	31,713.00		
To Admission Processing Fees	44,675.00		
To Aicte Processing Fee	75,000.00		
To Membership Fees	11,800.00		
To Refund To Scholarship Dept	264,010.00		
To Journals And Perodicals	30,398.00		
To Registration Fees	98,850.00		
To Online Affiliation Processing charges	4,500.00	By Excess of Expenditure over	8,034,274.0
To UOM Yearly Affiliation	30,000.00	Income	
To Depreciation	1,048,516.00	4	
	13,871,720.00	8	13,871,720.0



t in R
518.0
626.0
780.0
000.0
924.0
920.0
250.0
250.0
240.0
002.0
369.0
300.0
100.0
750.0
500.0
500.0
640.0
821.0
000.0
000.0
000.0

( fair

PRAMOD RAMUJAGAR TIWARI SAKET INSTITUTE OF MANAGEMENT Schedule forming part of Balance Sheet for the year ending 31.03.2018	TE OF N	AANAGEMENT nding 31.03.2018						Amt in Rs.
Schedule : C : Fixed Assets								
Particulars	%	As on 1-Apr-17	Additions Before Sept	Additions After Sept	Deductions	Total	Depreciation	As on 31-Mar-18
Water Cooler	10	1	24,209.00	ł	1	24,209.00	2,421.00	21,788.00
Furniture & Fixture	10	2,709,605.00	328,284.00	218,729.00	t	3,256,618.00	314,725.00	2,941,893.00
Boards	10	45,998.00	,	r	,	45,998.00	4,600.00	41,398.00
Grill	10	19,986.00	n,	зк.	1	19,986.00	1,999.00	17,987.00
Cupboard	10	59,307.00	ı	,	ı	59,307.00	5,931.00	53,376.00
Borewell	10	14,420.00	1	81,261.00	1	95,681.00	5,505.00	90,176.00
Xerox Machine	15	ı	62,500.00		R.	62,500.00	9,375.00	53,125.00
Biometric System	15	5,228.00	3	а	ĩ	5,228.00	784.00	4,444.00
Time Punching Machine	15	9,160.00	1	a		9,160.00	1,374.00	7,786.00
Gymnasium Equipments	15	126,437.00	Ľ	I		126,437.00	18,966.00	107,471.00
Invertors & Batteries	15	446,753.00	ı		1	446,753.00	67,013.00	379,740.00
Air Conditioners	15	57,354.00	48,000.00	T.	ı	105,354.00	15,803.00	89,551.00
Water Purifier	15	25,585.00	7,991.00	3	I	33,576.00	5,037.00	28,539,00
Electrical Installations	15	646,030.00	187,638.00	47,002.00	1	880,670.00	128,576.00	752,094.00
LCD	15	9,135.00	ı	,	ĩ	9,135.00	1,370.00	7,765.00
Projector	40	219,225.00		2	3	219,225.00	87,690.00	131,535.00
HP- Tabs	15	28,009.00	I.	Ъ,		28,009.00	4,201.00	23,808.00
Computers	40	776,037.00		225,268.00		1,001,305.00	355,469.00	645,836.00
Library Books	40	34,022.00	9	20,340.00		54,362.00	17,677.00	36,685.00
Grand Total		5,232,291.00	658,622.00	592,600.00		6,483,513.00	1,048,516.00	5,434,997.00

007.700 Mart

00