

SAKET GYANPEETH'S PRAMOD RAM UJAGAR TIWARI SAKET INSTITUTE OF MANANGEMENT

(Un-Aided, Hindi Linguistic Minority Institutio

(Approved by AICTE New Delhi, D.T.E (MB 3158), Govt. of Maharashtra & Affiliated to University of Mumbai)

NAAC 2023/ Metrics Level Deviations/Cr6-2

Date:- 12/07/2023

Criteria 6.3.2:	Percentage of teachers provided with financial support to attend conferences/workshops and towards membership fee of professional bodies during the last five years
Findings of DVV	Kindly Provide: -
	1) Policy document on providing financial support to teachers
	2) e-copy of letter/s indicating financial assistance to teachers and
	list of teachers receiving financial support year wise under each
	head.
	3) Audited statement of account highlighting the financial support
	to teachers to attend conferences / workshops and towards
	membership fee for professional bodies.
Response/	1) Policy document on providing financial support to teachers is
Clarification	attached. (Appendix-I)
	2) List of teachers receiving financial support year wise under
	each head signed by the Director for last five years. (Appendix-
	II)
	3) Highlighted Audited statement of account highlighting the
	financial support for last five years. (Appendix-III)

IQAC Cordinator Pramod Ram Ujagar Tiwari Saket Institute of Management Saket Vidya Nagari Marg, Chinchpada Road, Kalyan (E) 421 306



Director (In-Charge) Pramod Ram Ujagar Tiwari Saket Institute of Management Saket Vidya Nagari Marg, Chinchpada Road, Kalyan (E) 421 306

Appendix-I



SAKET GYANPEETH'S PRAMOD RAM UJAGAR TIWARI SAKET INSTITUTE OF MANANGEMENT

(Un-Aided, Hindi Linguistic Minority Institution)

(Approved by AICTE New Delhi, D.T.E (MB 3158), Govt. of Maharashtra & Affiliated to University of Mumbai)

Policy of Financial Support to the Teacher for attending Conference, Workshop, Refresher, Orientation and Membership of professional body.

Institute supports all efforts oriented toward Innovation and Research in the following ways.

- 1) Financial Support for attending conferences and workshops with Duty Leave facility will be given to faculty members by the college as per details given below:-
 - State Level- 500/- Rupees Only
 - National Level- 700/- Rupees Only
 - International Level- 1000/- Rupees Only.
- 2) The Institute will give 50% assistance in membership of Professional Body.



Director (In-Charge) Pramod Ram Ujagar Tiwari Saket Institute of Management Saket Vidya Nagari Marg, Chinchpada Road, Kalyan (E) 421 306

Appendix-II



SAKET GYANPEETH'S PRAMOD RAM UJAGAR TIWARI SAKET INSTITUTE OF MANANGEMENT

(Un-Aided, Hindi Linguistic Minority Institution)

(Approved by AICTE New Delhi, D.T.E (MB 3158), Govt. of Maharashtra & Affiliated to University of Mumbai)

Name	Designation	Date of joining institution	Year of Leaving	Name of the Department	Highest Qualification (NET/SET/SLET/ Ph. D.)
Dr.Sanoj Kumar	Director	6/1/2014	NA	Management	Ph. D
Prof.Nath Saumyabrata Samaresh	Assistant Professor	6/11/2017	NA	Management	P.G
Prof.Pandya Nikhil Tarunkumar	Assistant Professor	7/1/2017	NA	Management	P.G
Prof.Wavhal Vikrant Kacharu	Assistant Professor	5/5/2017	NA	Management	P.G
Prof.Shaikh Riyaz Shafi	Assistant Professor	6/1/2017	NA	Management	P.G
Prof.Daftardar Shraddha Anand	Assistant Professor	2/17/2020	NA	Management	P.G
Prof.Bhoir Surbhi Devendra	Assistant Professor	7/23/2019	NA	Management	P.G
Prof.Nair Divya Raman	Assistant Professor	2/17/2020	NA	Management	NET
Prof.Tiwari Chitipriya Anil	Assistant Professor	9/21/2017	NA	Management	P.G
Prof.Bramhbhatt Shikha Rajneesh	Assistant Professor	1/1/2019	NA	Management	P.G
Prof.Shinde Sneha Vijay	Assistant Professor	1/1/2019	NA	Management	P.G
Prof.Pawar Vanita Anil	Assistant Professor	4/1/2015	NA	Management	P.G
Prof.Nilima Ashtankar	Assistant Professor	7/17/2017	2021-22	Management	P.G
Prof.Tiwari Prathiksha Pramod	Assistant Professor	3/13/2017	2021-22	Management	P.G
Prof.Richeeraj Pirel	Assistant Professor	7/1/2017	2020-21	Management	P.G
Prof.Akhlesh Mishra	Assistant Professor	6/1/2017	2020-21	Management	P.G
Prof.Linganna Vemtati	Assistant Professor	7/29/2018	2020-21	Management	Ph.D
Prof.Duraismy Kamraj	Assistant Professor	7/1/2018	2020-21	Management	Ph.D
Prof.Rozer Moses	Assistant Professor	7/10/2021	2020-21	Management	P.G
Prof.Rajashri Bendale	Assistant Professor	3/21/2016	2019-20	Management	P.G
Prof.Pravin Akolkar	Assistant Professor	7/1/2017	2019-20	Management	P.G
Prof.Rameshw Ariakolkar	Assistant Professor	6/21/2017	2019-20	Management	P.G
Prof.Manoj Menon	Assistant Professor	7/1/2017	2019-20	Management	P.G

Number of full-time during the last five years

odan

IQAC Cordinator Pramod Ram Ujagar Tiwari Saket Institute of Management Saket Vidya Nagari Marg, Chinchpada Road, Kalyan (E) 421 306



Director (In-Charge) Pramod Ram Ujagar Tiwari Saket Institute of Management Saket Vidya Nagari Marg, Chinchpada Road, Kalyan (E) 421 306



SAKET GYANPEETH'S PRAMOD RAM UJAGAR TIWARI SAKET INSTITUTE OF MANANGEMENT

(Un-Aided, Hindi Linguistic Minority Institution)

(Approved by AICTE New Delhi, D.T.E (MB 3158), Govt. of Maharashtra & Affiliated to University of Mumbai)

Dr.Dattrarya Kulkarni	Director	6/15/2014	2018-19	Management	Ph.D
Prof.Kale Rajendra	Assistant Professor	1/2/2015	2018-19	Management	P.G
Prof.Singh Raj	Assistant Professor	7/1/2015	2018-19	Management	P.G
Prof.Roshan Kumar	Assistant Professor	1/5/2016	2018-19	Management	P.G
Prof.Sajeev Aparna	Assistant Professor	11/15/2015	2018-19	Management	P.G
Prof.Balaji Padmanabhan	Assistant Professor	1/6/2017	2018-19	Management	P.G
Prof.Reshma Takle	Assistant Professor	1/11/2016	2018-19	Management	P.G
Prof.Vijay Vanjare	Assistant Professor	7/1/2015	2018-19	Management	P.G

Particular / Year	2017-18	2018-19	2019-20	2020-21	2021-22
Number of sanctioned posts	13	13	13	13	13
Number of filled posts	12	12	12	12	12

podan

IQAC Cordinator Pramod Ram Ujagar Tiwari Saket Institute of Management Saket Vidya Nagari Marg, Chinchpada Road, Kalyan (E) 421 306

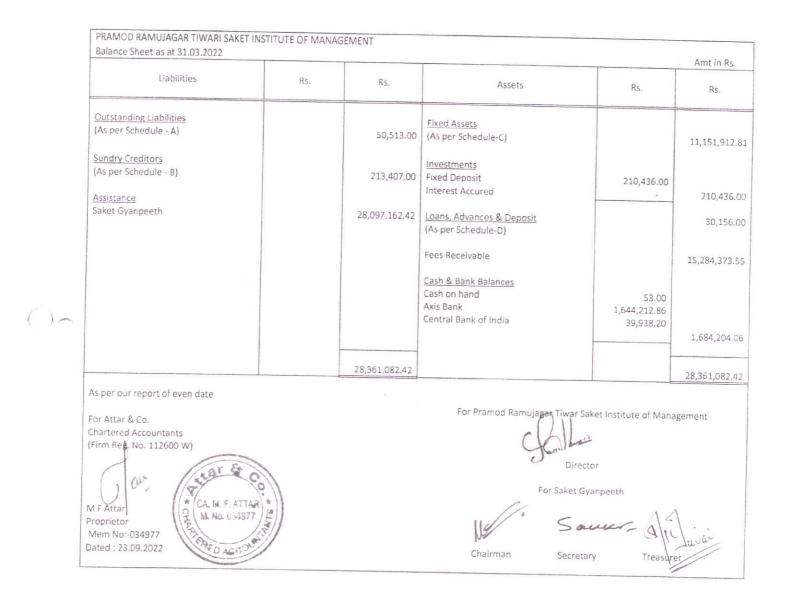


Director (In-Charge) Pramod Ram Ujagar Tiwari Saket Institute of Management Saket Vidya Nagari Marg, Chinchpada Road, Kalyan (E) 421 306

Appendix-III

ACADEMIC YEAR 2021-2022

()



To Internet & Website Expenses163,745.80To Miscellaneous Expenses14,111.40To Travelling Expenses419,816.29To Audit Fees42,515.00To Admission Expenses112,934.00To Examination Fees159,249.00To Admission Regulating Authority Fees69,000.00To University Examination Fees Paid113,573.85To Office Expenses18,557.00To University Eligibility Fees Paid146,480.00To Depreciation1,531,074.00To Adumini Expenses88,20.00To Alumini Expenses337,782.00To Training & Placement Expenses337,782.00To Training & Placement Expenses397,500.00To Advertisement exp - Admission25,061.00To Advertisement Exp - Staff Recruitment55,872.00To Consumables Exps288,000.00To Consumables Exps288,000.00To Crafe Expenses396,000.00To Consumables Exps396,000.00To Card Expenses6,703.00		Amt in R
To Rent2,372,390.00By Bank ImTo Electricity Charges407,230.00By JinteressTo Printing & Stationery455,811.00By DevelopTo Printing & Stationery455,811.00By PacilatiTo Affiliation Fees355,327.50By YerificaTo Professional Expenses163,745.80By 25% ExTo Internet & Website Expenses163,745.80By 25% ExTo Audit Fees419,816.29By 25% ExTo Admission Expenses112,934.00Fo Admission Regulating Authority FeesTo Office Expenses13,573.85Fo Office ExpensesTo University Eligibility Fees Paid146,480.00Fo StationTo Audit Fees58,820.00Fo Alumini Expenses337,782.00To Mixel Expenses125,395.92StationFo Alumini ExpensesTo Alumini Expenses125,395.92StationFo Alumini ExpensesTo Advit Fees58,820.00Fo Alumini Expenses337,782.00To Advertisement Expenses125,395.92StationTo Advertisement Expenses397,500.00Fo Taining & Placement ExpensesTo Advertisement Exp - Staff Recruitment55,872.00StationTo Advertisement Exp - Staff Recruitment52,827.00Fo StationTo Conference Expenses76,500.00Fo Fee Regulating Authority15,230.10To Advertisement Exp - Staff Recruitment56,872.00Fo Fee Regulating AuthorityTo Conference Expenses76,500.00Fo Fee Regulating Authority15,230.10To Conference Expenses76,500.00<	Income	Rs.
To Rent2,372,390.00By Bank ImTo Electricity Charges407,230.00By JinteressTo Printing & Stationery455,811.00By DevelopTo Printing & Stationery455,811.00By PacilatiTo Affiliation Fees355,327.50By YerificaTo Professional Expenses163,745.80By 25% ExTo Internet & Website Expenses163,745.80By 25% ExTo Audit Fees419,816.29By 25% ExTo Admission Expenses112,934.00Fo Admission Regulating Authority FeesTo Office Expenses13,573.85Fo Office ExpensesTo University Eligibility Fees Paid146,480.00Fo StationTo Audit Fees58,820.00Fo Alumini Expenses337,782.00To Mixel Expenses125,395.92StationFo Alumini ExpensesTo Alumini Expenses125,395.92StationFo Alumini ExpensesTo Advit Fees58,820.00Fo Alumini Expenses337,782.00To Advertisement Expenses125,395.92StationTo Advertisement Expenses397,500.00Fo Taining & Placement ExpensesTo Advertisement Exp - Staff Recruitment55,872.00StationTo Advertisement Exp - Staff Recruitment52,827.00Fo StationTo Conference Expenses76,500.00Fo Fee Regulating Authority15,230.10To Advertisement Exp - Staff Recruitment56,872.00Fo Fee Regulating AuthorityTo Conference Expenses76,500.00Fo Fee Regulating Authority15,230.10To Conference Expenses76,500.00<	PDS	13,089,072.0
To Electricity Charges407,230.00By InterestFo Repairs & Maintenance1,417,688.64By TranscrFo Printing & Stationery455,811.00By DevelopFo Affiliation Fees355,327.50By FacilatiFo Professional Expenses26,879.00By 25% ExFo Internet & Website Expenses163,745.80By 25% ExFo Admission Expenses14,111.40Fo Travelling Expenses112,934.00Fo Admission Expenses112,934.00Fo Admission Expenses113,573.85Fo Office Expenses113,573.8557.00Fo Admission ExpensesFo Office Expenses146,480.00146,480.00Fo Admission Regulating Authority Fees69,000.00Fo Water ExpensesFo Admission Regulating Authority Fees337,782.00Fo Computer ExpensesFo Admission Regulating Authority Fees397,500.00Fo Advertisement ExpensesFo Advertisement Expenses397,500.00Fo Advertisement ExpensesFo Advertisement Expenses397,500.00Fo Advertisement Exp - Staff RecruitmentFo Advertisement Exp - Staff Recruitment55,872.00Fo Consumables Exps288,000.00Fo Foe Regulating AuthorityFo Consumables Exps396,000.00Fo Foe Regulating AuthorityFo Consumables Exps396,000.00Fo Foe Regulating Author		47,051.0
To Repairs & Maintenance1,417,688.64By TranscrTo Printing & Stationery455,811.00By DevelopTo Affiliation Fees355,327.50By FacilatiTo Staff Welfare65,762.00By VerificaTo Professional Expenses26,879.00By 25% ExTo Internet & Website Expenses163,745.80By 25% ExTo Audit Fees419,816.29For Control (1,1,1,1,1,1,1,1,1,1,1,1,1,1,1,1,1,1,1,		10,003.0
To Printing & Stationery455,811.00By DevelopTo Affiliation Fees355,327.50By FacilatiTo Staff Welfare65,762.00By VerificaTo Professional Expenses26,879.00By 25% ExTo Internet & Website Expenses163,745.80By 25% ExTo Miscellaneous Expenses14,111.40By 26% ExTo Audit Fees42,515.00By 25% ExTo Admission Expenses112,934.00By 25% ExTo Admission Regulating Authority Fees69,000.00By 25% ExTo University Examination Fees Paid113,573.85By 25% ExTo Office Expenses18,557.00By 25% ExTo University Eligibility Fees Paid146,480.00By 25% ExTo Admission Regulating Authority Fees58,820.00By 25% ExTo University Eligibility Fees Paid125,395.92StattoreTo Computer Expenses337,782.00StattoreTo Advertisement Expenses397,500.00StattoreTo Advertisement exp -Admission25,061.00StattoreTo Advertisement exp -Admission25,061.00StattoreTo Conference Expenses76,500.00StattoreTo Conference Expenses76,500.00StattoreTo Statter Expenses76,500.00StattoreTo Conference Expenses76,500.00To Conference Expenses76,500.00To Conference Expenses76,500.00To Conference Expenses76,500.00To Conference Expenses76,500.00To Conference Expenses76,500.00T		1,000.0
To Affiliation Fees355,327.50By Facilatio Staff Welfare65,762.00By Verificao Professional Expenses26,879.00By 25% Exo Internet & Website Expenses163,745.80o Miscellaneous Expenses14,111.40o Travelling Expenses419,816.29o Addit Fees42,515.00o Admission Expenses112,934.00o Examination Fees69,000.00o University Examination Fees Paid113,573.85o Office Expenses18,557.00o University Eligibility Fees Paid146,480.00o Depreciation1,531,074.00o Membership Fees2,950.00o Training & Placement Expenses337,782.00o Training & Placement Expenses4,787.86o Advitisement exp - Admission25,061.00o Advitisement exp - Staff Recruitment55,872.00o Consumables Exps76,500.00o Consumables Exps288,000.00o Consumables Exps288,000.00o Consumables Exps76,500.00o Consumables Exps288,000.00o Consumables Exps288,000.00o Consumables Exps288,000.00o Consumables Exps288,000.00o Consumables Exps396,000.00o Consumables Exps396,000.00o Consumables Exps396,000.00o Consumables Exps6,703.00		1,439,928.
o Staff Welfare65,762.00By Verificao Professional Expenses26,879.00By 25% Exo Internet & Website Expenses163,745.80o Miscellaneous Expenses14,111.40o Travelling Expenses419,816.29o Audit Fees42,515.00o Admission Expenses112,934.00o Examination Fees69,000.00o University Examination Fees Paid113,573.85o Office Expenses18,557.00o University Eligibility Fees Paid146,480.00o Depreciation1,531,074.00o Water Expenses337,782.00o Membership Fees2,950.00o Training & Placement Expenses397,500.00o Bank Charges4,787.86o Advertisement exp - Admission25,061.00o Advertisement Expenses76,500.00o Consumables Exps288,000.00o Consumables Exps288,000.00o Consumables Exps288,000.00o Consumables Exps288,000.00o Consumables Exps396,000.00o Consumables Exps396,000.00o LD Card Expenses6,703.00		48,620.0
o Professional Expenses26,879.00By 25% Exo Internet & Website Expenses163,745.80By 25% Exo Miscellaneous Expenses14,111.40o Travelling Expenses419,816.29o Audit Fees42,515.00o Admission Expenses112,934.00o Examination Fees159,249.00o Admission Regulating Authority Fees69,000.00o University Examination Fees Paid113,573.85o Office Expenses18,557.00o University Eligibility Fees Paid146,480.00o Depreciation1,531,074.00o Water Expenses337,782.00o Admission Charges2,950.00o Training & Placement Expenses397,500.00o Bank Charges4,787.86o Advertisement exp -Admission25,061.00o Advertisement Expenses89,875.00o Congurate Expenses76,500.00o Conference Expenses76,500.00o Conference Expenses76,500.00o Conference Expenses76,500.00o Conference Expenses76,500.00o Conference Expenses76,500.00o Conference Expenses76,500.00o Consumables Exps288,000.00o Fee Regulating Authority15,230.10o Garden Expenses396,000.00o I.D Card Expenses6,703.00		11110 C 11110 C
To Internet & Website Expenses163,745.80To Miscellaneous Expenses14,111.40To Travelling Expenses149,816.29To Audit Fees42,515.00To Admission Expenses112,934.00To Admission Regulating Authority Fees69,000.00To University Examination Fees Paid113,573.85To Office Expenses18,557.00To University Eligibility Fees Paid146,480.00To Depreciation1,531,074.00To Water Expenses88,20.00To Alumini Expenses337,782.00To Training & Placement Expenses397,500.00To Training & Placement Expenses397,500.00To Advertisement exp - Admission25,061.00To Advertisement Exp - Staff Recruitment55,872.00To Consumables Exps288,000.00To Consumables Exps288,000.00To Consumables Exps396,000.00To Consumables Exps396,000.00To Consumables Exps396,000.00To Consumables Exps396,000.00To Card Expenses6,703.00	n Share Refund 19-20	500.0 44,256.0
o Miscellaneous Expenses14,111.40io Travelling Expenses419,816.29io Audit Fees42,515.00io Admission Expenses112,934.00io Examination Fees159,249.00io Admission Regulating Authority Fees69,000.00io University Examination Fees Paid113,573.85io Office Expenses18,557.00io University Eligibility Fees Paid146,480.00io Depreciation1,531,074.00io Water Expenses58,820.00io Alumini Expenses337,782.00io Computer Expenses2,950.00io Training & Placement Expenses397,500.00io Advertisement exp -Admission25,061.00io Advertisement exp - Staff Recruitment55,872.00io Conference Expenses76,500.00io Conference Expenses76,500.00io Consumables Exps288,000.00io Garden Expenses396,000.00io LD Card Expenses6,703.00	n Share Refund 15-20	44,200.1
To Travelling Expenses419,816.29To Audit Fees42,515.00To Admission Expenses112,934.00To Admission Expenses159,249.00To Admission Regulating Authority Fees69,000.00To University Examination Fees Paid113,573.85To Office Expenses18,557.00To University Eligibility Fees Paid146,480.00To Opereciation1,531,074.00To Water Expenses58,820.00To Alumini Expenses337,782.00To Alumini Expenses2,950.00To Training & Placement Expenses397,500.00To Advertisement exp - Admission25,061.00To Advertisement Exp - Staff Recruitment55,872.00To Consumables Exps288,000.00To Consumables Exps396,000.00To Consumables Exps396,000.00To Consumables Exps396,000.00To Card Expenses6,703.00		
o Audit Fees42,515.00o Admission Expenses112,934.00o Examination Fees159,249.00o Admission Regulating Authority Fees69,000.00o University Examination Fees Paid113,573.85o Office Expenses18,557.00o University Eligibility Fees Paid146,480.00o Depreciation1,531,074.00o Water Expenses58,820.00o Alumini Expenses48,750.00o Computer Expenses337,782.00o Membership Fees2,950.00o Telephone Charges125,395.92o Training & Placement Expenses397,500.00o Advertisement exp -Admission25,061.00o Advertisement exp - Staff Recruitment55,872.00o Consumables Exps288,000.00o Consumables Exps288,000.00o Garden Expenses396,000.00o I.D Card Expenses6,703.00		
o Admission Expenses112,934.00o Admission Regulating Authority Fees69,000.00o Admission Regulating Authority Fees69,000.00o University Examination Fees Paid113,573.85o Office Expenses18,557.00o University Eligibility Fees Paid146,480.00o Depreciation1,531,074.00o Water Expenses58,820.00o Alumini Expenses337,782.00o Computer Expenses2,950.00o Telephone Charges2,950.00o Taining & Placement Expenses397,500.00o Advertisement exp -Admission25,061.00o Advertisement Exp - Staff Recruitment55,872.00o Consumables Exps288,000.00o Consumables Exps288,000.00o Consumables Exps396,000.00o LD Card Expenses6,703.00		
To Examination Fees159,249.00To Admission Regulating Authority Fees69,000.00To University Examination Fees Paid113,573.85To Office Expenses18,557.00To University Eligibility Fees Paid146,480.00To Depreciation1,531,074.00To Water Expenses58,820.00To Alumini Expenses48,750.00To Computer Expenses337,782.00To Membership Fees2,950.00To Training & Placement Expenses397,500.00To Advertisement exp - Admission25,061.00To Advertisement Exp - Staff Recruitment55,872.00To Consumables Exps288,000.00To Consumables Exps288,000.00To Garden Expenses396,000.00To LD Card Expenses6,703.00		
o Admission Regulating Authority Fees69,000.00o University Examination Fees Paid113,573.85o Office Expenses18,557.00o University Eligibility Fees Paid146,480.00o Depreciation1,531,074.00o Water Expenses58,820.00o Alumini Expenses48,750.00o Computer Expenses337,782.00o Membership Fees2,950.00o Telephone Charges397,500.00o Bank Charges4,787.86o Advertisement exp -Admission25,061.00o Advertisement exp -Staff Recruitment55,872.00o Conference Expenses76,500.00o Conference Expenses288,000.00o Consumables Exps288,000.00o Garden Expenses396,000.00o LD Card Expenses6,703.00		
o University Examination Fees Paid113,573.85o Office Expenses18,557.00o University Eligibility Fees Paid146,480.00o Depreciation1,531,074.00o Water Expenses58,820.00o Alumini Expenses48,750.00o Computer Expenses337,782.00o Membership Fees2,950.00o Telephone Charges397,500.00o Bank Charges4,787.86o Advertisement exp -Admission25,061.00o Advertisement exp -Staff Recruitment55,872.00o Conference Expenses76,500.00o Conference Expenses288,000.00o Consumables Exps288,000.00o Garden Expenses396,000.00o LD Card Expenses6,703.00		
o Office Expenses18,557.00o University Eligibility Fees Paid146,480.00o Depreciation1,531,074.00o Water Expenses58,820.00o Alumini Expenses48,750.00o Computer Expenses337,782.00o Membership Fees2,950.00o Telephone Charges125,395.92o Training & Placement Expenses397,500.00o Bank Charges4,787.86o Advertisement exp -Admission25,061.00o Advertisement Exp - Staff Recruitment55,872.00o Conference Expenses76,500.00o Conference Expenses76,500.00o Consumables Exps288,000.00o Fee Regulating Authority15,230.10o Garden Expenses396,000.00o I.D Card Expenses6,703.00		
o University Eligibility Fees Paid146,480.00o Depreciation1,531,074.00o Water Expenses58,820.00o Alumini Expenses48,750.00o Computer Expenses337,782.00o Computer Expenses2,950.00o Telephone Charges125,395.92o Training & Placement Expenses397,500.00o Bank Charges4,787.86o Advertisement exp -Admission25,061.00o Kertisement Exp - Staff Recruitment55,872.00o Conference Expenses76,500.00o Conference Expenses288,000.00o Consumables Exps288,000.00o Fee Regulating Authority15,230.10o Garden Expenses6,703.00		
o Depreciation1,531,074.00o Water Expenses58,820.00o Alumini Expenses48,750.00o Computer Expenses337,782.00o Membership Fees2,950.00o Telephone Charges125,395.92o Training & Placement Expenses397,500.00o Bank Charges4,787.86o Advertisement exp -Admission25,061.00o Advertisement Exp - Staff Recruitment55,872.00o Sooks And Journal Expenses76,500.00o Conference Expenses76,500.00o Consumables Exps288,000.00o Garden Expenses396,000.00o LD Card Expenses6,703.00		
o Water Expenses58,820.00To Alumini Expenses48,750.00To Computer Expenses337,782.00To Computer Expenses337,782.00To Membership Fees2,950.00To Telephone Charges125,395.92To Training & Placement Expenses397,500.00To Bank Charges4,787.86To Advertisement exp - Admission25,061.00To Advertisement Exp - Staff Recruitment55,872.00To Sonder Expenses76,500.00To Conference Expenses76,500.00To Consumables Exps288,000.00To Fee Regulating Authority15,230.10To Garden Expenses396,000.00To LD Card Expenses6,703.00		
o Alumini Expenses48,750.00o Computer Expenses337,782.00o Computer Expenses337,782.00o Membership Fees2,950.00o Telephone Charges125,395.92o Training & Placement Expenses397,500.00o Bank Charges4,787.86o Advertisement exp -Admission25,061.00o Advertisement Exp - Staff Recruitment55,872.00o Books And Journal Expenses89,875.00o Conference Expenses76,500.00o Consumables Exps288,000.00o Garden Expenses396,000.00o LD Card Expenses6,703.00		
o Computer Expenses337,782.00o Membership Fees2,950.00o Telephone Charges125,395.92o Training & Placement Expenses397,500.00o Bank Charges4,787.86o Advertisement exp -Admission25,061.00o Advertisement Exp - Staff Recruitment55,872.00o Books And Journal Expenses89,875.00o Conference Expenses76,500.00o Consumables Exps288,000.00o Fee Regulating Authority <		
o Membership Fees2,950.00o Telephone Charges125,395.92o Training & Placement Expenses397,500.00o Bank Charges4,787.86o Advertisement exp -Admission25,061.00o Advertisement Exp - Staff Recruitment55,872.00o Books And Journal Expenses89,875.00o Conference Expenses76,500.00o Consumables Exps288,000.00o Fee Regulating Authority15,230.10o Garden Expenses6,703.00		
o Telephone Charges125,395.92o Training & Placement Expenses397,500.00o Bank Charges4,787.86o Advertisement exp -Admission25,061.00o Advertisement Exp - Staff Recruitment55,872.00o Books And Journal Expenses89,875.00o Conference Expenses76,500.00o Consumables Exps288,000.00o Fee Regulating Authority <		
o Training & Placement Expenses397,500.00o Bank Charges4,787.86o Advertisement exp -Admission25,061.00o Advertisement Exp - Staff Recruitment55,872.00o Books And Journal Expenses89,875.00o Conference Expenses76,500.00o Consumables Exps288,000.00o Fee Regulating Authority <		
o Bank Charges4,787.86o Advertisement exp -Admission25,061.00o Advertisement Exp - Staff Recruitment55,872.00o Books And Journal Expenses89,875.00o Conference Expenses76,500.00o Consumables Exps288,000.00o Fee Regulating Authority <		
o Advertisement exp -Admission25,061.00o Advertisement Exp - Staff Recruitment55,872.00o Books And Journal Expenses89,875.00o Conference Expenses76,500.00o Consumables Exps288,000.00o Fee Regulating Authority <		
o Advertisement Exp - Staff Recruitment55,872.00o Books And Journal Expenses89,875.00o Conference Expenses76,500.00o Consumables Exps288,000.00o Fee Regulating Authority <		
o Books And Journal Expenses89,875.00o Conference Expenses76,500.00o Consumables Exps288,000.00o Fee Regulating Authority15,230.10o Garden Expenses396,000.00o I.D Card Expenses6,703.00		
o Consumables Exps288,000.00o Fee Regulating Authority15,230.10o Garden Expenses396,000.00o I.D Card Expenses6,703.00		
o Consumables Exps288,000.00o Fee Regulating Authority15,230.10o Garden Expenses396,000.00o I.D Card Expenses6,703.00		
o Garden Expenses 396,000.00 o I.D Card Expenses 6,703.00		
o Garden Expenses 396,000.00 o I.D Card Expenses 6,703.00		
o Seminar & Workshop 420,652.00		
To Excess (Expenditure over Income	11,403,766.
26.084.196.36		26,084,196.3

As per our report of even date

(

For Attar & Co. Chartered Accountants (Firm Res. No. 112600 W) 8 WF, CA. M. F. ATTAR MFAtta -11 34977

Proprietor Mem No:-034977 Dated : 23.09.2022



For Pramod Ramujagar Tiwar Saket Institute of Management

ale: Director

For Saket Gyanpeeth

Same Chairman Secretary Treasurer

-	PRAMOD RAMUJAGAR TIWARI SAKET INSTITUTE OF MANAGEMENT Schedule forming part of Balance Sheet for the year ending 31.03.202	2
	Schedule : A : Outstanding Liabilities	Amt in Rs.
	Honorarium Payable Provision For Staff Akhil Kapoor Pratiksha Singh	22,845.00 9,218.00 12,150.00 6,300.00
		50,513.00
	Schedule : B : Sundry Creditors	
	Honararium AC Bhanuprakash Bhaskar Shree Krishnai Paper Mart Shiv Entreprises Ideal Pest Control Mahalaxmi Printing Press Olive Advanced Security & Integrated Solutions Pvt Ltd Shivshakti Traders Rohan Patil R J Traders Farhan Khalil Qureshi Mahila Stores Manish Ceramic Govindlal Kumavat	63,469.00 7,375.00 1,724.00 400.00 2,360.00 3,250.00 46,960.00 5,440.00 51,710.00 (75,000.00) 21,334.00 69,564.00 10,821.00
	Schedule : D : Loops, Advances & Denesit	213,407.00
	Schedule : D : Loans, Advances & Deposit	
	Water Connection Deposit Advances	26,000.00 4,156.00
	A	30,156.00



Schedule : C : Fixed Assets								Amt in F
Particulars	%	As on 1-Apr-21	Additions Before Sept	Additions After Sept	Deductions	Total	Depreciation	As on 31-Mar-22
Water Cooler	10	15,883.00				15,883.00	1,588.00	14,295.0
Furniture & Fixture	10	6,319,233.00	-	-		6,319,233.00	631,923.00	5,687,310.0
Boards	10	39,259.00	-			39,259.00	3,926.00	35,333.0
Grill	10	13,112.00	÷	8		13,112.00	1,311.00	11,801.0
Cupboard	10	38,911.00			-	38,911.00	3,891.00	35,020.0
Borewell	10	65,738.00		-		65,738.00	6,574 00	59,164.0
Auditorium	10	1,672,201 00		. I	÷.	1,672,201.00	167,220.00	1,504,981.0
Fire fighters system	10	642,456.00		~		642,456.00	64,246.00	578,210.0
Xerox Machine	15	32,626.00				32,626.00	4,894.00	27,732.0
Digital Camera	15	22,210.00	-		-	22,210.00	3,332.00	18,878.0
CCTV Camera	15	153,370.00	-			153,370.00	23,006.00	130,364.00
Water Purifier	15	17,526.00	-	23,716.00		41,242.00	4,408.00	36,834.00
Biometric System	15	2,728.00	-	÷		2,728.00	409.00	2,319.00
Time Punching Machine	15	4,781.00		-	21	4,781.00	717.00	4,064.00
Symnasium Equipments	15	66,000.00		-	-	66,000.00	9,900.00	56,100.00
nvertors & Batteries	15	233,208.00		-	÷	233,208.00	34,981.00	198,227.00
Air Conditioners	15	1,842,962.00		-		1,842,952.00	276,444.00	1,556,518.00
lectrical Installations	15	878,808.00				878,808.00	131.821.00	746,987.00
Nobile Phones	15	14,936.00			-	14,936.00	2,240.00	12,696.00
CD	15	4,768.00	-	~	-	4,768.00	715.00	4,053.00
rojector	15	104,037.00		-	-	104,037.00	15,606.00	88,431.00
P- Tabs	15	14,621.00		a. 1	-	14,621.00	2,193.00	12,428.00
omputers	40	142,721.00	-	221,146.81	-	363,867.81	101,317.00	262,550.81
brary Books	40	96,029.00	-			96,029.00	38,412.00	57,617.00
Grand Total		12,438,124.00		244,862.81		12,682,986.81	1,531,074.00	

 $\bigcirc \land$

 $(\hat{a}_{i}) = (\hat{a}_{i}) = (\hat{$



ACADEMIC YEAR 2020-2021

 \bigcirc

PRAMOD RAMUJAGAR TIWARI SAKET INSTITUTE OF MANAGEMENT Annual Accounts

(P)

C

2020-2021

0'l

Liabilities	Rs.	Rs.	Assets	Rs.	Rs.
Outstanding Liabilities (As per Schedule - A)		1,316,221.00	Fixed Assets (As per Schedule-C)		12,438,
Sundry Creditors		240,376.00	Investments	189,254.00	
(As per Schedule - B) Assistance		240,376.00	Interest Accured	11,179.00	200,4
Saket Gyanpeeth		24,923,235.17	Loans, Advances & Deposit (As per Schedule-D)		101,1
			Fees Receivable		12,203,4
			<u>Cash & Bank Balances</u> Cash on hand Axis Bank	7,484.00 1,424,303.22	
			Central Bank of India	104,871.20	1,536,6
		26,479,832.17			26,479,8

For Attar & Co. Chartered Accountants (Firm Reg. No. 112600 W)

6



Director


For Saket Gyanpeeth au wo C

Secretary

Chairman

Treasurer

Income and Expenditure account for the year er	1		
Expenses	Rs.	Income	Rs.
To Salaries & Honorarium	5,058,754.00	By Tuition Fees	12,278,257.0
To Rent	2,372,390.00	By Bank Interest	30,132.0
To Electricity Charges	386,100.00	By Interest on FD	11,179.0
To Repairs & Maintenance	2,093,794.00	By Transcript Fees	1,000.0
To AMC Charges	30,179.00	By Development Fees	1,311,743.0
To Printing & Stationery	13,553.00	By Fees Income against w/off	96,921.0
To Affiliation Fees	327,317.30		
To Function Expenses	43,691.63		
To Security Expenses	147,152.00		
To Staff Welfare	22,577.00		
To Professional Expenses	300,701.00		
To Internet & Website Expenses	114,786.77		
Fo Miscellaneous Expenses	14,581.50		
To Cleaning Expenses	17,598.00		
o Travelling Expenses	19,661.39		
Го Audit Fees	39,549.00		
Fo Admission Procession Fees	2,393.00		
To Examination expenses	122,534.14		
o University Examination Fees Paid	137,952.66		
To University Eligibility Fees Paid	67,710.00		
o Depreciation	1,709,178.00		
o Water Expenses	69,174.00		
o Alumini Expenses	3,620.00		
o Marketing Expenses	9,410.00		
o Computer Expenses	116,200.00		
o Membership Fees	16,180.82		
o Telephone Charges	21,530.71		
o Training & Placement Expenses	3,180.00		
o Bank Charges	2,813.43		
o Excess of Income over Expenditure	444,969.65		
	13,729,232.00		13,729,232.0



As per our report of even date

(

Schoolule - A - Outstand in the Litter	
Schedule : A : Outstanding Liabilities	Amt in
Telephone Charges Payable	1,357.
Electricity charges Payable	66,650.
Honorarium Payable	22,845.
Provision For Staff	1,100,909.
Pooja Expenses Payable	250.
Student Refund A/c	56,500.
Enrollment and Eligibility Fees Payable	67,710.
	1,316,221.0
Schedule : B : Sundry Creditors	
Honararium AC	27.550
Anant Fire Fighting System	37,550.0
Bhanuprakash Bhaskar	3,000.0
Shree Krishnai Paper Mart	7,375.0
deal Pest Control	8,000.0
Surya Ceramics	31,216.0
Olive Advanced Security & Integrated Solutions Pvt Ltd	67,148.0
Patel Decor	84,305.0
Shiv Enterprises	400.0
	240,376.0
chedule : D : Loans, Advances & Deposit	
/ater Connection Deposit	
repaid Affliation Fees	26,000.0
dvances	75,000.00

 $\left(- \right)$

(



PRAMOD RAMUJAGAR TIWARI SAKET INSTITUTE OF MANAGEMENT Schedule forming part of Balance Sheet for the year ending 31.03.2021

Schedule : C : Fixed Assets

		1	1					1
Particulars	%	As on 1-Apr-20	Additions Before Sept	Additions After Sept	Deductions	Total	Depreciation	As on 31-Mar-21
Water Cooler	10	17,648.00		-	-	17,648.00	1,765.00	15,883.0
Furniture & Fixture	10	6,590,096.00	106,748.00	320,044.00	13,298.00	7,003,590.00	684,357.00	6,319,233.0
Boards	10	43,621.00			-	43,621.00	4,362.00	39,259.0
Grill	10	14,569.00	-	-	-	14,569.00	1,457.00	13,112.00
Cupboard	10	43,234.00	-		-	43,234.00	4,323.00	38,911.00
Borewell	10	73,042.00	-	-	-	73,042.00	7,304.00	65,738.00
Auditorium	10	1,858,001.00	<u>-</u>	-	5	1,858,001.00	185,800.00	1,672,201.00
Fire fighters system	10	534,644.00		169,764.00	-	704,408.00	61,952.00	642,456.00
Xerox Machine	15	38,383.00	-			38,383.00	5,757.00	32,626.00
Digital Camera	15	26,129.00	-	-	-	26,129.00	3,919.00	22,210.00
CCTV Camera	15	180,435.00	-	-	-	180,435.00	27,065.00	153,370.00
Water Purifier	15	20,619.00	-	-	5	20,619.00	3,093.00	17,526.00
Biometric System	15	3,210.00	-	-	-	3,210.00	482.00	2,728.00
Time Punching Machine	15	5,625.00	-	-		5,625.00	844.00	4,781.00
Gymnasium Equipments	15	77,647.00	-	- 1	-	77,647.00	11,647.00	66,000.00
Invertors & Batteries	15	274,362.00	-	-		274,362.00	41,154.00	233,208.00
Air Conditioners	15	2,168,191.00	-	÷		2,168,191.00	325,229.00	1,842,962.00
Electrical Installations	15	1,033,892.00	-		-	1,033,892.00	155,084.00	878,808.00
Mobile Phones	15	17,572.00	÷	-	-	17,572.00	2,636.00	14,936.00
LCD	15	5,610.00	-	-	-	5,610.00	842.00	4,768.00
Projector	15	122,396.00	-	-		122,396.00	18,359.00	104,037.00
HP- Tabs	15	17,201.00	-	-	-	17,201.00	2,580.00	14,621.00
Computers	40	237,868.00	-	-	-	237,868.00	95,147.00	142,721.00
ibrary Books	40	160,049.00	-	-	-	160,049.00	64,020.00	96,029.00
Grand Total		13,564,044.00	106,748.00	489,808.00	13,298.00	14,147,302.00	1,709,178.00	12,438,124.00

Amt in Rs.



ACADEMIC YEAR 2019-2020


 \bigcirc

 \bigcirc

Pramod Ramujagar Tiwari Saket Institute Of Management Annual Accounts 2019-2020

-

Balance Sheet as at 31.03,2020				r	Amt in Rs.
Liabilities	Rs.	Rs.	Assets	Rs.	Rs.
<u>Outstanding Liabilities</u> (As per Schedule - A)		567,526.00	<u>Fixed Assets</u> (As per Schedule-C)		13,564,044.00
<u>Sundry Creditors</u> (As per Schedule - B)		712,365.00	Investments Fixed Deposit Interest Accured uptodate	177,361.00 11,893.00	189,254.00
<u>Assistance</u> Saket Gyanpeeth		21,881,676.02	Loans, Advances & Deposit (As per Schedule-D)		81,000.00
			Fees Receivable		6,606,298.5
			<u>Cash & Bank Balances</u> Cash on hand Axis Bank	187.00 2,706,630.32 14,153.20	
			Central Bank of India	14,155.20	2,720,970.52
		23,161,567.02		,	23,161,567.02



ncome and Expenditure account for the year ended	on 31.03.2020	T	Amt in R
Expenses	Rs.	Income	Rs.
o Salaries & Honorarium	8,251,215.00	By Tuition Fees	14 017 021 0
o Electricity Charges	679,460.00		14,017,921.0 814,079.0
o Repairs & Maintenance	1,017,874.00		11,893.0
o bank charges	1,341.90		32,120.0
o Advertisements Exps - Admission	35,054.00		2,340.0
o Advertisement Exps - Staff Recruitment	79,484.00		25,157.0
o Printing & Stationery	326,560.00	.,	20,207.0
o travelling & Conveyance Expenses	185,478.41		
o Student Function Expenses	111,750.00		
o security expenses	413,435.00		
o Staff Welfare	73,159.00		
o Internet & Website Expenses	81,454.97		
o Festival Expenses	51,359.00		
o Workshop Management Training Expenses	217,000.00		
o Training & Placement Expenses	349,300.00		
o Conference Seminar Exp. students	65,500.00		
o Conference Seminar Exp Faculty	28,000.00		
o Rent	2,372,390.00		
o Fee Regulating Authority	10,153.40		
Consumables	251,710.00		
o Computer Accessories Expenses	109,175.00		
Examination Expenses	75,963.00		
Photocopy & rechecking Expenses	36,500.00		
o Newspaper /Journals / Periodicals	14,438.00		
o Audit Fees	36,787.00		
DUniversity Affiliation fees	135,876.23		
Admission Procession Fees	41,922.00		
Aicte Processing Fee	75,000.00		
Gathering and Function Exp	400,840.00		
Garden Development Exp	106,000.00		
Alumini Exp	73,622.00		
Postage & stamp Exp	1,549.00		
Marketing Exp	74,120.00		
Student Welfare Expenses	106,920.00		
water Charges	32,650.00		
Admission Regulating Authority Expenses	44,000.00		
Cleaning Expenses	168,532.00		
Office Expenses	112,254.00		
Professional & Legal Expenses	41,450.00		
Telephone Exp	54,862.00		
university Student Enrollment Expenses	150,200.00		
university Examination fees paid	88,336.00		
university contribution in fees Exp	8,160.00	Pro France of France difference on the	7 640 401 01
Depreciation	1,853,077.00	By Excess of Expenditure over Income	3,540,401.91
-	18,443,911.91		18,443,911.91
	16,445,511.51		10,443,511.51
per our report of even date		For Pramod Ramujagar Tiwar Saket In	stitute of Management
			strate of management
r Attar & Co.		() Mar	
artered Accountants		Ace	
rm Reg. No. 112600 W)		Director	
0			
ALS (S EATTARIT		For Saket Gyanpe	eth
$\left(\begin{array}{c} \\ \\ \\ \\ \\ \\ \\ \\ \\ \\ \\ \\ \\ \\ \\ \\ \\ \\ \\$			
PAtar Star		//	<u> </u>
anima (B)		11	luluon
lem No:-034977		NC/ S	d/1-10-//
DIN: 20034977AAAABW3151		Nº Oaver-	\sim //:

1

Schedule : A : Outstanding Liabilities	Amt in Rs
Telephone Charges Payable	1,412.00
Electricity charges Payable	57,980.0
Honorarium Payable	22,845.0
Provision For Staff	485,289.0
	567,526.0
Schedule : B : Sundry Creditors	
Honararium AC	49,250.00
A1 Arts	713.00
Advanced FMS & Security Services	49,306.00
Baba Plasto	1,250.00
Bhanuprakash Bhaskar	7,375.00
Shree Krishnai Paper Mart	1,382.00
Ideal Pest Control	16,000.00
Mahavir Fire Consultancy & Agency	(15,794.00
Manoj Ovalekar	5,800.00
Olive Advanced Security & Integrated Solutions Pvt Ltd	78,590.00
Patel Decor	517,568.00
Shiv Enterprises	400.00
Vimal Kumar Jha	525.00
	712,365.0
Schedule : D : Loans, Advances & Deposit	
Water Connection Deposit	6,000.00
Prepaid Affliation Fees	75,000.0
	, ,,,,,,,,,,,,,,,,,,,,,,,,,,,,,,,,,,,,,
	81,000.00

CA. M. F. ATTAR CA. M. CA. M

....

Scanned with CamScanner

Schedule : C : Fixed Assets								
Particulars	%	As on 1-Apr-19	Additions Before Sept	Additions After Sept	Deductions	Total	Depreciation	As on 31-Mar-20
Water Cooler	10	19,609.00	-	-	~	19,609.00	1,961.00	17,648.00
Furniture & Fixture	10	4,057,185.00	1,255,374.00	1,903,993.00	-	7,216,552.00	626,456.00	6,590,096.00
Boards	10	48,468.00				48,468.00	4,847.00	43,621.00
Grill	10	16,188.00	-		-	16,188.00	1,619.00	14,569.00
Cupboard	10	48,038.00		÷		48,038.00	4,804.00	43,234.00
Borewell	10	81,158.00		-		81,158.00	8,116.00	73,042.00
Auditorium	10	2,064,446.00		÷	-	2,064,446.00	206,445.00	1,858,001.00
Fire fighters system	10	96,552.00	434,206.00	59,960.00		590,718.00	56,074.00	534,644.00
Xerox Machine	15	45,156.00	-	2		45,155.00	6,773.00	38,383.00
Digital Camera	15	*	30740	-	-	30,740.00	4,611.00	26,129.00
CCTV Camera	15	212,277.00		-	-	212,277.00	31,842.00	180,435.00
Water Purifier	15	24,258.00				24,258.00	3,639.00	20,619.00
Biometric System	15	3,777.00		-	-	3,777.00	567.00	3,210.00
Time Punching Machine	15	6,618.00	-	-	-	6,618.00	993.00	5,625.0
Gymnasium Equipments	15	91,350.00			-	91,350.00	13,703.00	77,647.0
Invertors & Batteries	15	322,779.00	•	3		322,779.00	48,417.00	274,362.0
Air Conditioners	15	770,037.00	1,780,776.00			2,550,813.00	382,622.00	2,168,191.0
Electrical Installations	15	734,163.00	171,500.00	285,490.00	~	1,191,153.00	157,261.00	1,033,892.0
Mobile Phones	15		-	18,997.00	-	18,997.00	1,425.00	17,572.0
LCD	15	6,600.00	-			6,600.00	990.00	5,610.0
Projector	15	143,995.00				143,995.00	21,599.00	122,395.0
HP- Tabs	15	20,237.00				20,237.00	3,036.00	17,201.0
Computers	40	396,446.00	-		-	396,446.00	158,578.00	237,868.0
ibrary Books	40	174,373.00	92,375.00			266,748.00	106,699.00	160,049.0
Grand Total		9,383,710.00	3,764,971.00	2,268,440.00	_	15,417,121.00	1,853,077.00	13,564,044.0



ACADEMIC YEAR 2018-2019

Balance Sheet as at 31.03.2019 Liabilities	Rs.	Rs.	Assets	Hs.	R5.
Outstanding Liebilities . (As per Schedule - A)		909,485.00	Fixed Assets (As per Schedule-C)		20,267,824.0
Sundry Creditors (As per Schedule - B)		234,030.00	i <u>nvestments</u> Fixed Deposit Interest Accured uptodate	100,000.00 77,361.00	177,361.0
Assistance Saket Gyanpeeth	6	23,890,701.18	Loans, Advances & Deposit (As per Schedule-D)		81,000.0
			Fees Receivable		4,451,201.5
			<u>Cash & Bank Balances</u> Cash on hand Axis Bank Gentral Bank of India	3,593.00 44,083.48 9,153.20	56,829.6
		25,034,216.18			25,034,216.1
As per our report of even date For Attor & Co. Chartered Accountants (Firm Reg. No. 112650 W)	CO-MESIA	A		Saket Institute of Man Prector t Gyanpeeth	agement

M.P.Atter Proprietar Mem No: 034977 Dated : 18th September,2019

The second

-

Shire of

-

1

1

-

10

10

100

100

10

Chairman

antrace Treasurage Secretary

RAMOD RAMUJAGAR TIWARI SAKET INSTITUTE OF	MANAGEMENT		Amt in Rs.
come and Expenditure account for the year ended			Rs.
Expenses	Rs.	Income	
			10,834,000.00
o Salaries & Guest Honorariums	13,138,495.00	By Tuition Fees	26,705.00
o Industrial Visit Expenses	311,510.00		11,295.00
o Electricity Charges	693,770.00	By Interest on FD	14,400.00
o Repairs & Maintenance	863,010.00	By Examination Fees(UOM)	1,920.00
o Bank Charges	4,618.00	By ATKT Exam Fees	414.014111
o Advertisements Exps - Admission	48,200.00		
o Advertisement Exps - Staff Recruitment	19,241.00		
o Printing & Stationery	332,254.00	£	
Travelling & Conveyance Expenses	443,863.00	*	
o Workshop Management Training Expenses	167,360.00		
o Student Function Expenses	150,520.00		
o Security Expenses	432,000.00		
o Staff Welfare	49,296.00		
o Internet & Website Expenses	72,860.00		
o Festival Expenses	102,878.00		
o Miscellaneous Expenses	Contraction of the Contraction o		and the second se
o Conference Seminar Exp - Students	49,800.00		1
o Conference Seminar Exp - Faculty	45,200.00		
o Consumables	217,283.00		
o Computer Accessories Expenses	96,920.00		
o Examination Expenses	66,150.00 50,400.00		1
o Photocopy & Rechecking Expenses	15,651.00		
o Newspaper /Journals / Periodicals	34,220.00		
fo Audit Fees	209,000.00		
o University Affiliation fees	74,750.00		
o Admission Procession Fees	73,825.00		
To AICTE Processing Fea	385,000.00		
o Gathering Exp			
o Garden Devalopment Exp	90,000.00	5	
fo Alumini Exp	92,700.00		
To Inspection Exp	14,952.00		
To Postage & Stamp Exp	1,200.00		
To Training & Placement	309,965.00		
To Marketing Exp	108,300.00		
To Student Welfare Expenses	92,040.00		
fo Water Charges	36,000.00		
To Admission Regulating Authority Expenses	49,804.00		
o Cleaning Expenses	90,451.00		
To Telephone Exp	53,385.00		
To Liniversity Eligibility Fees Paid	6,100.00 90,200.00		
To University Student Enrollment Expenses	170,619.00		
To University Examination Fees Paid	33,120.00	By Excess of Expenditure over income	11,595,782,5
To University contribution in Fees Exp	357,750.00		
To Uniform Expenses To Depreciation	2,569,636.00		
10 rohensee	27 684 103 50		22,484,102.5
	22,484,102.50		and the state of the

For Attar & Co. Charterel Accountants (Firm Res. No. 112600 W) CAMFATTAR M. NO. 054977 1003 빤 M PAttar ED AC Proprieton NØ 1 Mem No:-034977 Dated : 21st September, 2019 Chairman

here Director For Saket Gyanpeeth

Sauce Secretary

Treasurer

Schedule forming part of Balance Sheet for the year ending 31 Schedule : A : Outstanding Liabilities	Amt in R
a the second beyond	449,510.0
Salary & Honorarium Payable	89,830.0
Electricity charges Payable	290,145.0
Honorarium Payable Scholarship Dept Payable	80,000.0
	909,485.0
AO Entreprises Shiv Entreprises S M Photography Ideal Pest Control	950.0 3,500.0 8,000.0
Shree Krishnai paper mart	15,651.0
	234,030.0
Schedule : D : Loans, Advances & Deposit	
	6,000.0
Water Connection Deposit Prepaid Affliation Fees	75,000.0
rtepais Annaber 1999	81,000.0



iinte

Schedule: C : Pared Askets								
Particulars.	se and a second	As on 1-Apr-18	Additions Before Sept	Additicers. After Sept	peductions	Total	Depreclation	As an 31-Mar-19
Mater Cooler	10	21,788.00			4	21,728,00	3,179.00	19,609,00
Furriture & fisture	02	2,941,893,00	192,700,60	1,301,106,00		4,435,695,00	378,514.00	4,057,185,00
Boards	91	41,398.00		11,800.00		53,198.00	4,730.00	48,468.00
Grif	10	17,587.00				17,987 00	1,799.00	16,158.00
Cupboard	70	53,376.00	×	¥.	3	53,376.00	5,338.00	46,038.00
งจหละอยู่	10	80,176.00		<u>.</u>	-	90,176,00	9,018.00	31,158,00
มุ่มสุประหาท	10	5	2.293,829.60	ć	j.	2,293,829.00	229,385,000	2,064,445.00
Striphturt .	10	K	12,093,460.60		2	12,093,460.00	1,208,345.00	10,884,114.00
Fire fighers system	ы		107,280.00	t		107,280.00	10,728.00	96,552-00
Second Restriction	\$	53,125.00		Ŧ	2	53,125,00	2,968.00	45, 136.00
CCTV Corners	35		168,843.00	74,333.03	2	243,178.00	30'301'00	212,277.00
Water Aufley	ß	28,539.00		÷	3	28,539.00	4,281.00	24,258.00
Bearderine System	¥ì	4,444.00	3		•	4,444.00	. 687.00	3,777.00
Time Purching Machine	51	7,786.00	,			7,780.03	1.168,00	6,618.00
Gymnanum Equipments	5	107,471.00		-	,	107,471.00	16,121.00	91,350.00
Inverturs & Batteries	<u></u>	379,240.00			and the second of the design	379,740,00	56,961.00	322,779.00
Air Consistioners	5	89,551.00	\$26.375.00		10,000,00	905,926.00	0 135,889.00	770,037,00
Electrical Installations	হ	752,094.00		102,576.00		854,670.00	0 120,507.00	734,163.00
ICD	51	7,765.00	3		3	7,765.00	0 1,165.00	6,600,00
Projector	12	131,535,00	,	34,800.00	,	166,335,00	0 22,340.00	142,995.00
MP- Tabs	51	23,808.00			•	23,808.00	3,571.00	20,237.00
Computers	40	645,336.00	14,906.00			660,742.00	264,295.00	0 396,446.00
Library Books	40	36,685.00		190,453.00	, Q	227,158.00	30 52,765.00	0 174,373.00
Grant Total		5,434,997.00	001085/189/00	0 1,735,078.00	00,000,00	0 22,837,460.00	00 2,569,636,00	0 20,267,824.00



ACADEMIC YEAR 2017-2018

PRAMOD RAMUJAGAR TIWARI SAKET INSTITUTE OF MANAGEMENT Annual Accounts 2017-2018

· ,


C

Balance Sheet as at 31.03.2018		1			Amt in Rs.
Liabilities	Rs.	Rs.	Assets	Rs.	Rs.
<u>Outstanding Labilities</u> (As per Schedule - A)		509,924.00	<u>Fixed Assets</u> (As per Schedule-C)		5,434,997.0
<u>Sundry Creditors</u> (As per Schedule - B) <u>Assistance</u>		437,821.00	Investments Fixed Deposit Interest Accured	143,226.00 22,840.00	166,066.0
Saket Gyanpeeth		9,675,131.93	Loans, Advances & Deposit (As per Schedule-D)		81,000.0
			Fees Receivable		4,718,760.0
			<u>Cash & Bank Balances</u> Cash on hand Axis Bank Central Bank of India	307.00 206,886.73 14,860.20	222,053.9
		10,622,876.93		•	10,622,876.9
As per our report of even date For Attar & Co. Chartered Accountants (Firm Reg. No. 112600 W)			For Pramod Ramujagar Tiwar Saket I	nstitute of Manager	nent
M F Atter Proprietor Dated : 18th September, 2018 Kalyan	2.11		For Saket Gyanpu Chairman Secretary	Treasurer	NOU!

· , , ,

1

Income and Expenditure account for the year ended	011 51.05.2010		Amt in R
Expenses	Rs.	Income	Rs.
To Salaries & Honorarium	6,245,117.00	By Tuition Fees	5,773,180.0
To Rent	2,281,144.00	By Bank Interest	20,774.0
To Industrial Visit Expenses	414,665.00	By Interest on FD	10,992.0
To Electricity Charges	773,250.00	By Document Verification Fees	32,500.0
To University Extension & Continuation Fees	225,000.00		
To Repairs & Maintenance	933,758.00		
To Gathering & Functions	285,809.00		
To Advertisements	46,015.00		
To University Exam Fees	145,750.00		
To Printing & Stationery	131,639.00		
To Telephone Charges	43,109.00		
To Faculty Approval Expenses	24,789.00		
To Conveyance Expenses	38,075.00		
To Soft Skill Training Expenses	179,600.00		
To Staff Welfare	92,003.00		
To Internet & Website Expenses	25,881.00		
To Seminar & Workshop	169,588.00		
To Miscellaneous Expenses	40,597.00		
To Shikshan Shukla Samiti	9,595.00		
To Concession in Fees	54,570.00		
To Computer Expenses	10,944.00		
To Examination Expenses	61,360.00		
To Audit Fees 🔍	31,713.00		
To Admission Processing Fees	44,675.00		
To Aicte Processing Fee	75,000.00		
To Membership Fees	11,800.00		
To Refund To Scholarship Dept	264,010.00		
To Journals And Perodicals	30,398.00		
To Registration Fees	98,850.00		
To Online Affiliation Processing charges	4,500.00	By Excess of Expenditure over	8,034,274.
To UOM Yearly Affiliation	30,000.00	Income	
To Depreciation	1,048,516.00	4	
	13,871,720.00	N	13,871,720.0



t in R
518.0
626.0
780.0
000.0
924.0
920.0
250.0
250.0
240.0
002.0
369.0
300.0
100.0
750.0
500.0
500.0
640.0
821.0
000.0
000.0
000.0

(fair

PRAMOD RAMUJAGAR TIWARI SAKET INSTITUTE OF MANAGEMENT Schedule forming part of Balance Sheet for the year ending 31.03.2018	TE OF N	AANAGEMENT nding 31.03.2018						Amt in Rs.
Schedule : C : Fixed Assets								
Particulars	%	As on 1-Apr-17	Additions Before Sept	Additions After Sept	Deductions	Total	Depreciation	As on 31-Mar-18
Water Cooler	10	1	24,209.00	ł	1	24,209.00	2,421.00	21,788.00
Furniture & Fixture	10	2,709,605.00	328,284.00	218,729.00	t	3,256,618.00	314,725.00	2,941,893.00
Boards	10	45,998.00	,	r	,	45,998.00	4,600.00	41,398.00
Grill	10	19,986.00	n,	зк.	1	19,986.00	1,999.00	17,987.00
Cupboard	10	59,307.00	ı	,	,	59,307.00	5,931.00	53,376.00
Borewell	10	14,420.00	1	81,261.00	1	95,681.00	5,505.00	90,176.00
Xerox Machine	15	ı	62,500.00		R.	62,500.00	9,375.00	53,125.00
Biometric System	15	5,228.00	3	а	ĩ	5,228.00	784.00	4,444.00
Time Punching Machine	15	9,160.00	1	a		9,160.00	1,374.00	7,786.00
Gymnasium Equipments	15	126,437.00	Ľ	I		126,437.00	18,966.00	107,471.00
Invertors & Batteries	15	446,753.00	ı		1	446,753.00	67,013.00	379,740.00
Air Conditioners	15	57,354.00	48,000.00	T.	ı	105,354.00	15,803.00	89,551.00
Water Purifier	15	25,585.00	7,991.00	3	I	33,576.00	5,037.00	28,539,00
Electrical Installations	15	646,030.00	187,638.00	47,002.00	1	880,670.00	128,576.00	752,094.00
LCD	15	9,135.00	ı	,	ĩ	9,135.00	1,370.00	7,765.00
Projector	40	219,225.00		2	3	219,225.00	87,690.00	131,535.00
HP- Tabs	15	28,009.00	I.	Ъ,		28,009.00	4,201.00	23,808.00
Computers	40	776,037.00		225,268.00		1,001,305.00	355,469.00	645,836.00
Library Books	40	34,022.00	9	20,340.00		54,362.00	17,677.00	36,685.00
Grand Total		5,232,291.00	658,622.00	592,600.00		6,483,513.00	1,048,516.00	5,434,997.00

1997.00

00